

Instructions for participants

ICOM International council of museums ICOM CZech Republic

Content

- Important information
- Technical requirements
- Logging in to the platform
- Personal profile administration
- Programme

- Live stream
- Virtual exhibition
- Networking
- Helpdesk



Important information

- Fill in your personal profile when you first log in to the platform
- Manage your personal programme using the micron next to every session or lecture
- Visit the virtual EXHIBITION and our partners' and exhibitors' booths
- Connect with other participants using NETWORKING
- In case of any technical difficulties, please contact HELPDESK





Technical requirements

- Please comply with the minimum system requirements for the proper functioning of the virtual platform:
 - Microsoft Windows and Mac OS (other devices may not be fully supported)
 - Updated Google Chrome, Microsoft Edge or Safari web browser
 - Headphones with a microphone are recommended
 - Stable internet connection without blocked ports (minimum speed 10/10Mbps)
 - Always prefer using a personal computer over another device (mobile phone, tablet)





Logging in to the platform

In the top right corner, select Login

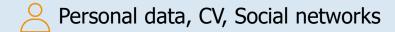


- Log in using your e-mail and password
- The first time you log in, you will be asked to enter the password that was sent to the e-mail address you used to register you can change your password later in your personal profile



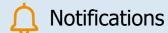
Personal profile administration

- Please fill in your personal profile and upload your photo
- Manage your profile under the field with your name "Personal page"
- On your personal page, you can find:

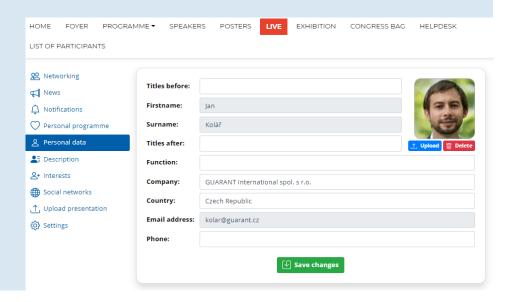








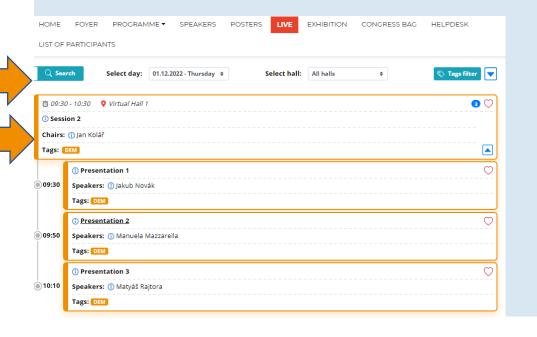


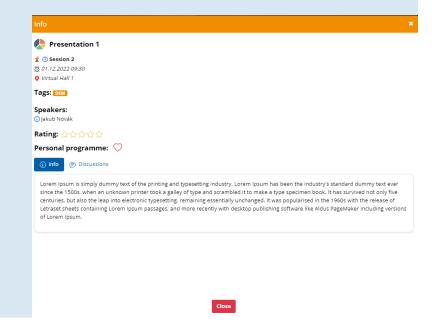




Programme

- The programme can be filtered by day or by lecture hall. You can search for a specific lecture using the "Search" button
- For more information or for joining a discussion, click on the title of the session or the lecture







Live stream

The current live stream can be found under the Online Halls button

Home Programme Posters Museum Fair Speakers Online Halls

- After clicking on the selected virtual room, the live stream from the selected lecture hall will play
- While watching you can:
 - View full screen presentation
 - Ask questions in the chat
 - Ask questions live
 - Wait for the moderator to connect you to the live stream
 - It is not guaranteed you will be able to ask questions





The selection of people asking questions always depends on the moderator of the session

ICOM laternational council of nauseums ICOM CZech Republic CZech R

Virtual exhibition

- You can view booths of all exhibiting companies in the Virtual Exhibition
- In the booths, you can find:
 - Contact person
 - Information on the company
 - Videos
 - Documents to download
 - Chat or Video Chat
 - Links to social networks





ICON International council of museums ICON CZech Republic THE POWER OF MUSEUMS

Networking

- The "Networking" function enables you to communicate with other participants
- Using Networking:
 - You can access Networking by clicking at the icon in the top right corner of the screen
 - You can then search for participants and send them a message
 - If you don't want to be messaged, you can turn off the networking feature in your profile settings
- We don't share any contact details or personal information and communication is managed only through the virtual platform





Helpdesk

- If you encounter any technical difficulties and require assistance, contact us via HELPDESK
- Write your message in the chat window and click on the "Send" button; this will add your question to the queue
 and a member of our technical support will reply promptly
- The opening hours of the technical support chat can be found in the Helpdesk

There you can also find additional information





Helpdesk		Matyáš Rajtora ن. vCard	
① Informace ② Videa ② Dokumenty	Chat		
			⊘ Odeslat